



Fonterra system overview

Floor systems

Fonterra Base Flat 12




Fig.1: Fonterra Base Flat 12

- Thin-layer screed system
- For refurbishment applications, construction heights 35 mm and up
- Fonterra Base Flat screed additive is added to the commercially available cement screed
- Hard enough to walk on after 48 hours. Start of functional heating after 5 days
- Highly flexible PB pipe 12 x 1.3 mm

Fonterra Base



Fig.2: Fonterra Base

- Snap plate system
- Two pipe dimensions can be combined
- PB pipe 12x1.3mm, 15x1.5mm or 17x2.0mm

 Multilayer pipe 16x2.0mm

 PE-Xc pipe 17x2.0mm

 PE-RT pipe 17x2.0mm
- Safe pipe mounting
- For flow and cement screed
- Diagonal laying is possible

Fonterra Tacker 15/17/20




Fig.3: Fonterra Tacker 15/17/20

- Flexible tacker system
- Three pipe dimensions can be laid
- PB pipes 15 x 1.5 mm, 17 x 2.0 mm or 20 x 2.0 mm
- PE-Xc or PE-RT pipes, 17x2.0mm or 20x2.0mm
- Three different insulation thicknesses
- For flow and cement screeds
- Rolled goods or folding plates

11



Fonterra Reno



Fig.4: Fonterra Reno

- Dry underfloor heating system
- Small installation height, 21 mm and up
- Fast reaction time
- Casting com pound for laminate/ carpeting/tiles
- Direct tiling possible
- On-site insulation possible
- PB pipe 12 x 1.3 mm

Wall systems

Fonterra Side 12



Fig.5: Fonterra Side 12

- Dry construction system
- Plaster board 18 mm
- Integrated PB pipes 12 x 1.3 mm
- Direct manifold connection
- No additional sealing of the surfaces
- Heating area max. 5 m²

Fonterra Side 12 Clip




Fig.6: Fonterra Side 12 Clip

- Plaster system
- For all commercially available wall plasters
- Laying of PB pipes 12 x 1.3 mm on site
- Direct manifold connection
- Safe fastening by means of clamping rail
- Heating area max. 6 m²



Ceiling systems

Fonterra Top 12



Fig.7: Fonterra Top 12

- Dry construction system
- Gypsum fibre ceiling panels with integrated pipelines
- PB pipes 12 x 1.3 mm
- Mounting on metal sub-construction
- Direct manifold connection
- Heating area max. 5 m²

Special systems

Active



Fig.8: Fonterra Active

Fig.9: Fonterra Active Detail

Industry



Fig.10: Industry

- Building part activation for heating/cooling On-site register mounting
- on the building site
- Positioned in the central layer
- Guaranteed drilling depths
- Pipes made of oxygen-sealed PE-Xc, PE-RT or PB in dimensions 17 x 2.0 or 20 x 2.0 mm

- For industrial and heavy-load
- Low heat loss over the hall height
- Also for traffic loads > 5kN/m²
- PE-Xc, PE-RT, or PB pipes 20x2.0 and 25x2.3 mm
- Absolute freedom of design
- No static requirements in the ceiling



Fonterra Sport



Fig.11: Fonterra Sport

- All-surface heating
- Warm floor (gymnastics area)
- Small heat loss over the height of the hall
- Little dust blow-up
- Energy-saving
- Pipes made of oxygen-sealed PB 15x1.5mm or PE-Xc, PE-RT, PB 20x2.0 or 25x2.3mm

System table

System properties	Floor				Wall		Cei- ling	Special systems		
	Base Flat 12	Base 12/15/17	Stapler	Reno	Side 12	Side 12 Clip	Top 12	Active	Industry	Sport
Heating	•	•	•	•	•	•		•	•	•
Cooling							•			
New residential constructions		•	•		•	•	•		-	
Refurbishment of residential buildings	•			•	•	•	•	•	•	
Office buildings		•	•		•	•	•	•		
Industrial buildings									•	
Damp rooms	•	•	•			•				
Small installation height	•				•	•		•	•	•
High payload		•			-	-	-	•	•	•
Easy to mount	•	•	•	•	•	•		•		
Combination of the systems	•	•	•	•	•	•	•	•		=
Reactivity	•			•	•	•	•			

■ very well suited ■ well suited ■ less suited — please choose another system



Viega Technology GmbH & Co. KG

Viega Platz 1 57439 Attendorn Germany

Phone +49 (0) 2722 61-0

viega.com

viega